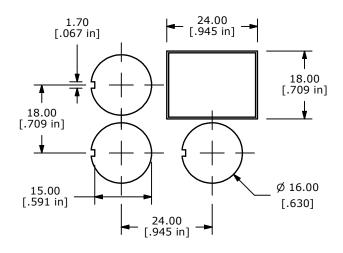
SHEET 1 OF 1



PANEL MOUNTING SPECIFICATIONS



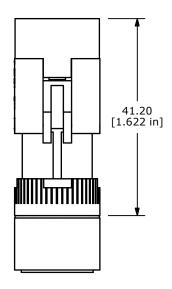
CIRCUIT: SPDT

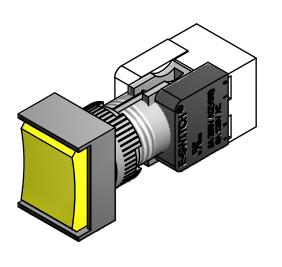
NOTE:

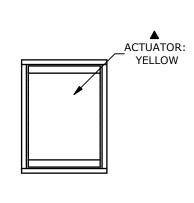
- 1. ALL DIMENSIONS IN MM [INCH]
- 2. GENERAL TOLERANCE: X.X=±0.4 X.XX=±0.25
- 3. TERMINAL NUMBERS FOR REF ONLY
- ▲4. RATING: UL: 5A @ 250VAC; 8A @125VAC;
 - VDE: 5A@ 250VAC
- ▲5. INSULATION RESISTANCE: 50 MEGA-OHMS (INITIAL)
- 6. ELECTRICAL LIFE: 30,000 MAKE-AND-BREAK CYCLES
- 7. CONTACT MATERIAL: SILVER
- 8. OPERATING TEMP.: -25°C to 55°C
- 9. STORAGE TEMP.: -40°C to 70°C
- 10. ▲ DENOTES CRITICAL PARAMETER.
- 11. 2002/95/EC (ROHS) COMPLIANT
- 12. PACKAGING: SHIPPED SEPARATELY IN BULK
- 13. LAMP: NONE

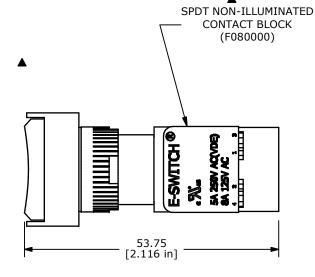
Α	18084	RELEASED FOR PRODUCTION	5/8/08	BLR
REV	PCR NO	DESCRIPTION	DATE	BY

THE INFORMATION CONTAINED IN THIS DOCUMENT IS PROPRIETARY TO E-SWITCH AND IS NOT TO BE COPIED OR TRANSFERRED









DWG

XF0746P

REV

Α



TLE MDP16OAT2100Y

1.25 : 1 DATE 5/8/2008 DR BLR