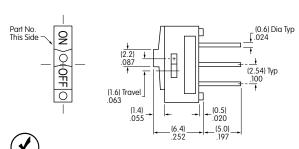
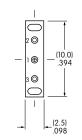
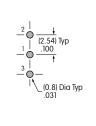
## SMVA001







Dimensions in mm/inch

LEGEND SPECIFICATIONS						
Legend	ON OFF					
Type Style	Arial Narrow Regular					
Type Size	4.5 Point					
Legend Color	White					
Print Method	Pad Print					
Legend shown is illustrative only.						

Footprint

Actuator shown in RIGHT position.

t Actual art may vary.

SINGLE POLE WITH STRAIGHT PC TERMINALS								
Base Switch:		Slide Position		Connected Terminals			Schematic	
Red Actuator & Gray Body	Pole & Circuit	Right	Center	Left	Right	Center	Left	Note: Terminal numbers are on the switch.
SM0320102	SPDT	ON	NONE	ON	1-3	OPEN	1-2	1 (COM) 3 • 2

## Base Switch Specifications

## **Electrical Capacity (Resistive Load)**

Maximum Level: 500mA @ 12V DC

Minimum Level: 1.0mA maximum @ 10mV AC/DC maximum

Other Ratings

Contact Resistance: 30 milliohms maximum

Insulation Resistance: 100 megohms minimum @ 500V DC
Dielectric Strength: 500V AC for 1 minute minimum
1,000 operations minimum
1,000 operations minimum
1,000 operations minimum

Nominal Operating Force: 2.0N

Contact Timing: Nonshorting (Break-before-make)

**Total Travel:** .063" (1.6mm)

**Materials & Finishes** 

Actuator: Glass fiber reinforced polybutylene terephthalate (UL94V-0)

Case: Glass fiber reinforced polyamide (UL94V-0)

Movable Contacts: Brass with gold plating over nickel Brass with gold plating over nickel Brass with gold plating over nickel Brass with gold plating over nickel

**Environmental Data** 

Operating Temperature Range: -40°C through +85°C (-40°F through +185°F)

**Humidity:** 90 – 95% humidity for 96 hours @ 40°C (104°F)

Vibration: 10 ~ 55Hz with peak-to-peak amplitude of 1.5mm traversing the frequency range & returning

in 1 minute; 3 right angled directions for 2 hours

**Shock:** 50G (490m/s²) acceleration (tested in 6 right angled directions, with 5 shocks in each direction)

PCB Processing

Soldering: Wave Soldering recommended: Preheat temperature 110°C for 40 seconds; Peak temperature 270° for

6 seconds; 2 cycles. Thickness of PCB 1.6mm (.063") Manual Soldering: 350°C for 3 seconds, 1 cycle

Cleaning: These devices are not process sealed. Hand clean locally using alcohol based solution.

**Standards & Certifications** 

Flammability Standards: Actuator & case UL94V-0

The SM series devices have not been tested for UL recognition and CSA certification.

These switches are designed for use in a low-voltage, low-current circuit.

When used as intended in a low-voltage, low-current circuit, the results do not produce hazardous energy.