Slide Switches



With up to 5 switching positions as well as multiple terminal, circuit and slider options, Bulgin's board mounted power slide switches can be configured to suit your needs. We also offer a wide range of voltage selector types that can be either snapped into a panel or flange mounted.

- Ratings up to 16A, 250V ac
- O PCB and solder terminals
- O Voltage Selector Models
- Snap in and flange mounting
- 2, 3, 4 and 5 position
- O Choice of circuits
- O Choice of actuators





2000 Slide Switches - up to 5 position

10A 250Vac





Key Features

- Slide switches
- C Ratings up to 16A, 250V ac
- PCB and solder terminals
- 2, 3, 4 and 5 position
- O Choice of circuits
- Choice of actuators

Approvals and specifications

10A 250Vac T856(3)A 250Vac T85

N.© UL CSA 16A 250Vac Non Inductive UL CSA 4A 300Vac UL 65°C, file no. E45221, CSA file no. LR10990

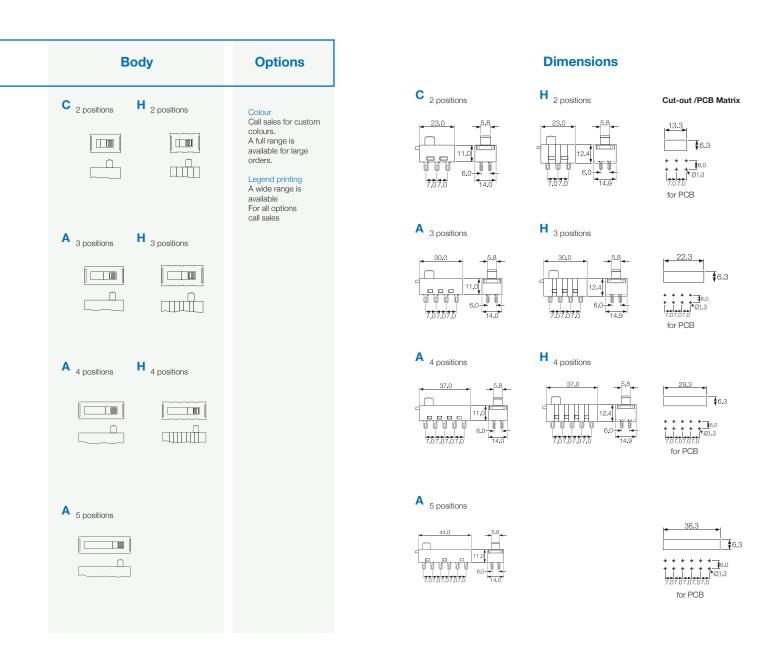
μ contact gap
Please specify: Standard action (SP116) or Light
action (SP118).
2000 series lubrication is inorganic and does not
degrade plastics.

Terminal	Series	Position	Circuit	Slider
K	2	2 Switching positions	10	0 6 D L 5.88q
R 01.203.6° \$ 2.8 x 0.8 T 2.6 0 6.0° \$ 1.6		3 Switching positions	40	2 9 G P
X		4 Switching positions	40	3 A H R 110 2.4 Skt
PCB 0.8 Sq. For mounting stability switches leave earn a support terminals *Nominal - Dimension varies with body type. For exact figure call sales		5 Switching positions	40	5 C K T
			12 10 8 6 4 2	5.5 1



Examples





2000 Slide Switches - Snap fit and panel mount





115/230 is preferred

Key Features

- O 2 way 'voltage selector'
- Ratings up to 16A, 250V ac
- Snap fit and panel mount
- O PCB & solder terminals
- O 2 and 3 position
- O Choice of circuits
- Choice of actuators

Approvals and specifications

10A 250Vac T85 6(3)A 250Vac T85

N UL CSA 16A 250Vac Non Inductive UL CSA 4A 300Vac UL 65°C, file no. E45221, CSA file no. LR10990

 μ contact gap Please specify: Standard action (SP116) or Light action

2000 series lubrication is inorganic and does not degrade plastics.

Terminal	Series	Position	Circuit	Slider
K	2	2 Switching positions	10 5 3 1 6 4 2	0 6 C L
2.8 × 0.8			20 5 3 1 6 4 2	2 7 D M
01.2			30 5 3 1 6 4 2	3 8 E N
T			40 5 3 1 	4 9 H P
Solder X		3 Switching positions	10 7 5 3 1 8 6 4 2	5.85q 5.85q 5.85q 5.85q 6.77 6.0 7.77 6.0 7.77 6.0 7.77 6.0 7.77 6.0 7.77 6.0 7.77 6.0 7.77 6.0 7.77 7.77 7.77 7.77 7.77 7.77 7.77 7.77 7.77 7.77 7.77 7.77 7.77 7.77 7.77 7.77 7.77 7.77 7.77 7.77 7.77 7.77 7.77 7.77 7.77 7.77 7.77 7.77 7.77 7.77 7.77 7.77 7.77 7.77 7.77 7.77 7.77 7.77 7.77 7.77 7.77 7.77 7.77 7.77 7.77 7.77 7.77 7.77 7.77 7.77 7.77 7.77 7.77 7.77 7.77 7.77 7.77 7.77 7.77 7.77 7.77 7.77 7.77 7.77 7.77 7.77 7.77 7.77 7.77 7.77 7.77 7.77 7.77 7.77 7.77 7.77 7.77 7.77 7.77 7.77 7.77 7.77 7.77 7.77 7.77 7.77 7.77 7.77 7.77 7.77 7.77 7.77 7.77 7.77 7.77 7.77 7.77 7.77 7.77 7.77 7.77 7.77 7.77 7.77 7.77 7.77 7.77 7.77 7.77 7.77 7.77 7.77 7.77 7.77 7.77 7.77 7.77 7.77 7.77 7.77 7.77 7.77 7.77 7.77 7.77 7.77 7.77 7.77 7.77 7.77 7.77 7.77 7.77 7.77 7.77 7.77 7.77 7.77 7.77 7.77 7.77 7.77 7.77 7.77 7.77 7.77 7.77 7.77 7.77 7.77 7.77 7.77 7.77 7.77 7.77 7.77 7.77 7.77 7.77 7.77 7.77 7.77 7.77 7.77 7.77 7.77 7.77 7.77 7.77 7.77 7.77 7.77 7.77 7.77 7.77 7.77 7.77 7.77 7.77 7.77 7.77 7.77 7.77 7.77 7.77 7.77 7.77 7.77 7.77 7.77 7.77 7.77 7.77 7.77 7.77 7.77 7.77 7.77 7.77 7.77 7.77 7.77 7.77 7.77 7.77 7.77 7.77 7.77 7.77 7.77 7.77 7.77 7.77 7.77 7.77 7.77 7.77 7.77 7.77 7.77 7.77 7.77 7.77 7.77 7.77 7.77 7.77 7.77 7.77 7.77 7.77 7.77 7.77 7.77 7.77 7.77 7.77 7.77 7.77 7.77 7.77 7.77 7.77 7.77 7.77 7.77 7.77 7.77 7.77 7.77 7.77 7.77 7.77 7.77 7.77 7.77 7.77 7.77 7.77 7.77 7.77 7.77 7.77 7.77 7.77 7.77 7.77 7.77 7.77 7.77 7.77 7.77 7.77 7.77 7.77 7.77 7.77 7.77 7.77 7.77 7.77 7.77 7.77 7.77 7.77 7.77 7.77 7.77 7.77 7.77 7.77 7.77 7.77 7.77 7.77 7.77 7.77 7.77 7.77 7.77 7.77 7.77 7.77 7.77 7.77 7.77 7.77 7.77 7.77 7.77 7.77 7.77 7.77 7.77 7.77 7.77 7.77 7.77 7.77 7.77 7.77 7.77
PCB 0.8 Sq. For mounting stability switches have extra "support" terminals "Nominal - Dimension varies			20 7 5 3 1	5.8SQ 9.5 16.6 16.6 16.5 16.5 16.5 16.5 16.5 16.5 16.5 16.5 16.5 16.5 16.5 16.5 16.5 16.5 16.5 16.5 16.5 16.5 16.5 16.5 16.5 16.5 16.5 16.5 16.5 16.5 16.5 16.5 16.5 16.5 16.5 16.5 16.5 16.5 16.5 16.5 16.5 16.5 16.5 16.5 16.5 16.5 16.5 16.5 16.5 16.5 16.5 16.5 16.5 16.5 16.5 16.5 16.5 16.5 16.5 16.5 16.5 16.5 16.5 16.5 16.5 16.5 16.5 16.5 16.5 16.5 16.5 16.5 16.5 16.5 16.5 16.5 16.5 16.5 16.5 16.5 16.5 16.5 16.5 16.5 16.5 16.5 16.5 16.5 16.5 16.5 16.5 16.5 16.5 16.5 16.5 16.5 16.5 16.5 16.5 16.5 16.5 16.5 16.5 16.5 16.5 16.5 16.5 16.5 16.5 16.5 16.5 16.5 16.5 16.5 16.5 16.5 16.5 16.5 16.5 16.5 16.5 16.5 16.5 16.5 16.5 16.5 16.5 16.5 16.5 16.5 16.5 16.5 16.5 16.5 16.5 16.5 16.5 16.5 16.5 16.5 16.5 16.5 16.5 16.5 16.5 16.5 16.5 16.5 16.5 16.5 16.5 16.5 16.5 16.5 16.5 16.5 16.5 16.5 16.5 16.5 16.5 16.5 16.5 16.5 16.5 16.5 16.5 16.5 16.5 16.5 16.5 16.5 16.5 16.5 16.5 16.5 16.5 16.5 16.5 16.5 16.5 16.5 16.5 16.5 16.5 16.5 16.5 16.5 16.5 16.5 16.5 16.5 16.5 16.5 16.5 16.5 16.5 16.5 16.5 16.5 16.5 16.5 16.5 16.5 16.5 16.5 16.5 16.5 16.5 16.5 16.5 16.5 16.5 16.5 16.5 16.5 16.5 16.5 16.5 16.5 16.5 16.5 16.5 16.5 16.5 16.5 16.5 16.5 16.5 16.5 16.5 16.5 16.5 16.5 16.5 16.5 16.5 16.5 16.5 16.5 16.5 16.5 16.5 16.5 16.5 16.5 16.5 16.5 16.5 16.5 16.5 16.5 16.5 16.5 16.5 16.5 16.5 16.5 16.5 16.5 16.5 16.5 16.5 16.5 16.5 16.5 16.5 16.5 16.5 16.5 16.5 16.5 16.5 16.5 16.5 16.5 16.5 16.5 16.5 16.5 16.5 16.5 16.5 16.5 16.5 16.5 16.5 16.5 16.5 16.5 16.5 16.5 16.5 16.5 16.5 16.5 16.5 16.5 16.5 16.5 16.5 16.5 16.5 16.5 16.5 16.5 16.5 16.5 16.5 16.5 16.5 16.5 16.5 16.5 16.5 16.5 16.5 16.5 16.5 16.5 16.5 16.5 16.5 16.5 16.5 16.5 16.5 16.5 16.5 16.5 16.5 16.5 16.5 16.5 16.5 16.5 16.5 16.5 16.5 16.5 16.5
with body type. For exact figure call sales			30	S T 5.889 4.6
			40 7 5 3 1	\$150 \$150 \$150 \$150 \$150 \$150 \$150 \$150



Examples



T22208E - - -







T2230MF - - -



T22205B - - -



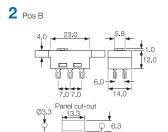


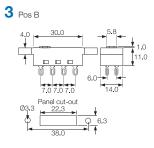
T22305B - - -

₩ T23204B - - -

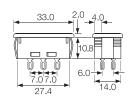
Body Options Colour Call sales for custom colours. A full range is available for large orders. Standard body colour is black. В With mounting holes Ε Snap fit 230 F Snap fit (single pole ON OFF only) 115

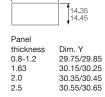
Dimensions



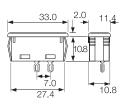








2 Pos F





Panel	
thickness	Dim. Y
0.8-1.2	29.75/29.85
1.63	30.15/30.25
2.0	30.35/30.45
2.5	30.55/30.65