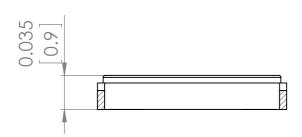
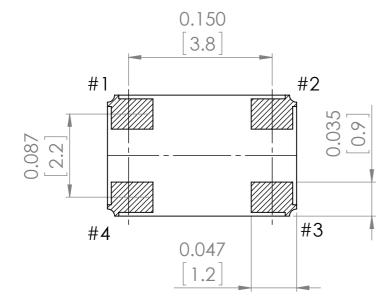
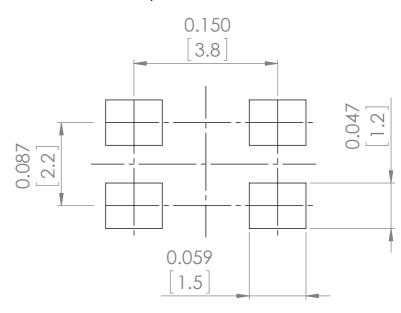
0.197 [5.0] #4 ABM3X-101 #1 #2



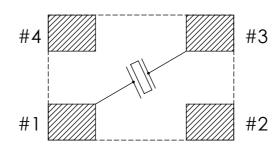


Example for Solder Pattern

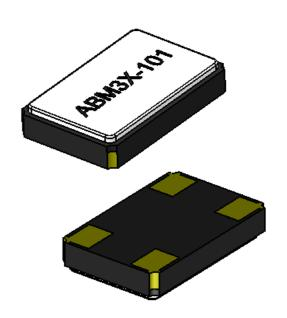


Pin Function

- #1 Crystal connection
- #2 GND
- #3 Crystal connection
- #4 GND



Do not design any conductive path between the pattern



DIMENSIO	THERWISE SPECIFIED NS ARE IN MM): FINISH				DEBUR AND BREAK SHARP		DO NOT SCALE DRAWING	REVISION	-
SURFACE F TOLERANC LINE ANGUL	CES: AR:					EDGES	ABRACON			
	NAME	SIGNATURE	DATE				CORPORATION			MOI
DRAWN	SAAZVAT						30332 Esperanza, Rancho Santa margarita, California 92688			
CHK'D	XXXXXX									
APPV'D							TITLE:	Cryst	tal	
MFG							Crystal			
Q.A				MATERIAL:		DWG NO.		4 D 4 4 2 V	101	А3
							ABM3X-101			
				WEIGHT: 0	0.04		SCALE:10:1		SHEET 1 OF 1	-

TOP PACKAGE MARKING IS FOR ILLUSTRATION PURPOSES ONLY